

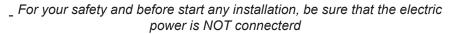
# Installation instruction Sunbreaker HORIZON 2 LED Option

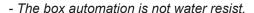


## PREPARATION OF INSTALLATION



## WARNING







## **CAUTION**

- For the automatism, the connections should be made by a qualified technician for a compliant installation that can be covered by the warranty.
  - Turn off the power for any connection of handling of the automatism
    - Do not let the children play with remote.
    - Check frequently the unit for any wrong balance or attrition

## **COMPONENTS FOR OPTION LED**



AUTOMOBSOVERLED

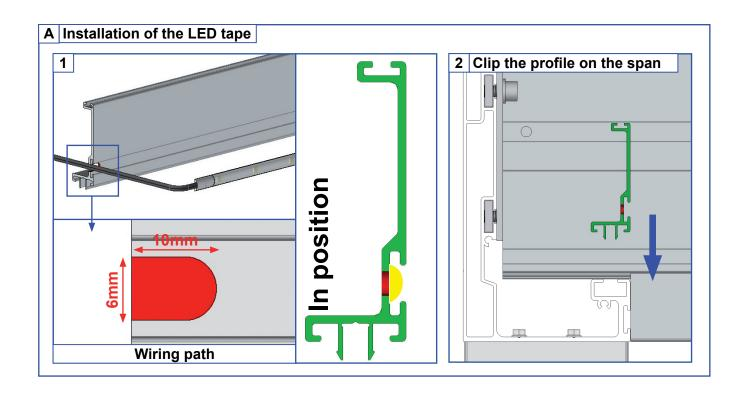


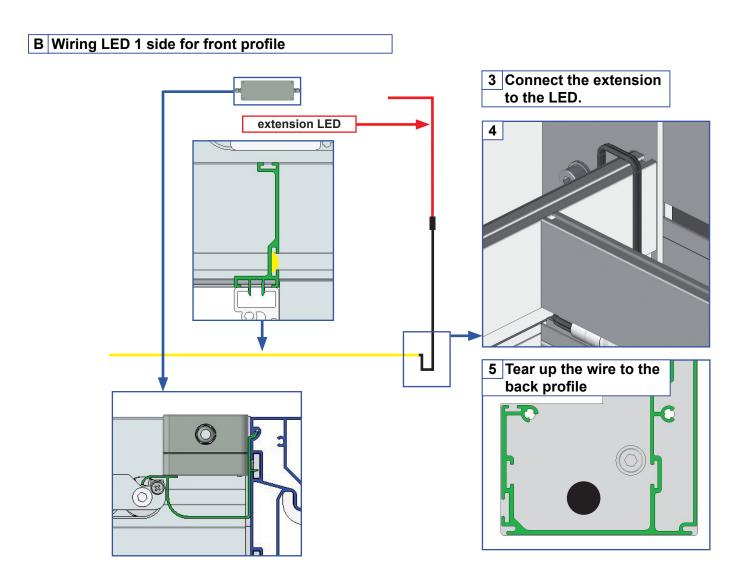
TRFOLED24V

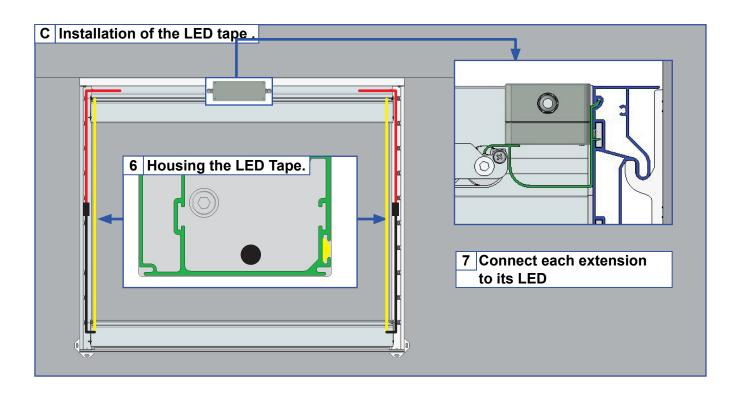


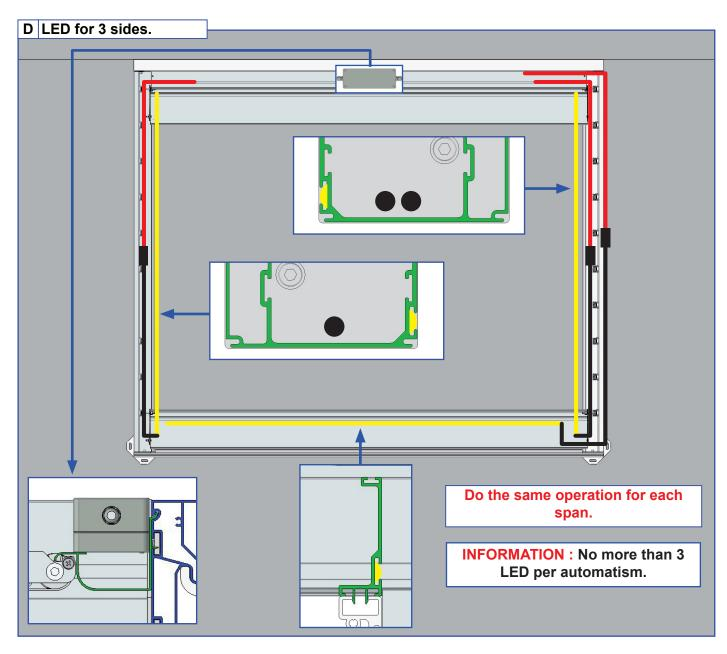
LED5M24V

No contractual pictures or drawing









# AUTOMOBSOVERLED



- This warranty applies only the products manufactured by TELCO
- This warranty doesn't apply to a defective component that was wrongly installed or a none compliant use.

#### General.

The MITJAVILA warranty apply to a manufacturing defect, but not in case of none respect of the instruction of the installation attached to the product.

### **Duration of the warranty:**

The AUTOMOBSOVERLED is guarantee for 2 years, starting the day of the purchase.

#### The warranty does not cover:

- The labor and the travelling expenses.
  - The installation

## The exclusion of the warranty:

- None respect of installation instruction and connexion.
  - In case of wind gust.
  - In case of none compliant electric installation.
- If you purchased a product without its original packaging, no defect caused by shock, dent, scratch (such as remote, wind sensor etc... will be covered
- Every product stored in humide environement (possible deterioration of electronic component)
  - Use of inadequat peg or gudgeon on the product
- If the product was modified by any additional or replacement of any other component not sold by MITJAVILA